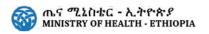


Research guides

Face And Hand Washing With Soap For Children Under Nine For Trachoma Elimination | Ethiopia | 2023-24













Community

FGD Females - Option 1

No.	Option 1
1	Clean home competition
2	Films: Fear/Knowledge and Nurture
3	Imagined future
4	Standards - Sequence
5	Daily routine - Integration
6	Teaching habits to children

1-Competition

Who can make their home 'a clean and beautiful home' or 'a healthy home'?

In this competition, every home in a village will participate to make their home 'clean and beautiful'. The village leaders will visit homes of participants at the end to check if they are 'clean and beautiful'. They will check for -

- 1- If the environment around the home is clean, without any visible faeces.
- 2- If your latrine has a cover so that flies don't enter.
- 3- If you have a good hand wash facility with water and soap.
- 4- If your children's faces are clean without dirt or snot or flies
- 5- If the hand wash facility and toilet are accessible for elderly, children and persons with disabilities.

Those who perform well on all these points will receive a certificate from the Government at a community meeting. They will also get a flag in their homes.

Would you like to make your home 'clean and beautiful'?

(Alternatively)

Who would like to make a 5-star home?

In this competition, every home in the village will participate to make their home a 5-star home. The village leaders will visit homes of participants at the end to check -

- 1- If the environment around the home is clean, without any visible faeces.
- 2- If your latrine has a cover so that flies don't enter.
- 3- If you have a good hand wash facility with water and soap.
- 4- If your children's faces are clean without dirt or snot or flies
- 5- If the hand wash facility and toilet are accessible for the elderly, children and persons with disabilities.

If you perform well in any one of this, you will get 1 star. If you perform well on all 5 areas, your home will be declared a 5-star home. A flag will be put up at your home. You will also receive a certificate from the Government declaring your home as a 5-star home.

2. Films - Fear/Knowledge and Nurture

Show the films one by one and get spontaneous responses. And then probe further based on what comes up.

Spontaneous	What do you feel after seeing this film?	
	Anything else?	
Specific probin	g based on what comes up. But here are some areas you can explore for each	
film.	film.	
Knowledge	Did you learn something? If yes, what did you learn?	
Fear	How likely is it that you will get Trachoma? Why is that?	
	How likely is it that someone from your family will get Trachoma? Why is	
	that?	
	Have you seen anyone affected by Trachoma in your community?	
Nurture	Do you teach good habits to children? What are they? Why do you teach	
	them? What happens to children who learn good habits? What happens to	
	children who develop bad habits?	

3. Imagined futures – A/B

Step 1	Introduce the two boys or girls. You could say,
	'Let's say there is a boy/girl in your village. This boy/girl is very clean. Always wash hands with soap before eating and after using the toilet. Wash face with soap in the morning and evening.
	Now, let's say there is another boy/girl in your village. This boy/girl is very dirty. Doesn't wash hands or face regularly.'
Step 2	Ask them to come up with names: Can you give the clean boy/girl a name? Can you give the dirty boy/girl a name?
Step 3	Ask them to imagine details about these two boys/girls.
	Let's take the clean boy/girl. What do you think will happen to this boy/girl in the future? Anything else? If needed, prompt the following – What will he/she study in life? What kind of work will he/she do? What kind of home will this person live in? Who will he/she marry?
	Repeat the same for the dirty boy/girl.
Step 4	Ask them reasons why they came up with the name, education, occupation, home etc. for one and for the other.

4 Standard - Sequence

Step 1	Introduce the four cards, not in the right sequence. Request them to describe
	what they see in the card. The cards can be held up or put on the floor.
Step 2	Now, invite the group to form a sequence - from the 'clean-looking' to 'dirty-
	looking face'.
Step 3	Now, request the group to explain the sequence - Why did you place this
	first?', 'Why did you place this second?' 'Why did you place this third?'
Step 4	'How would you like your child's face to be? Like which one? Why is that?'

5 Daily routine - Integration

Step 1	Ask about the daily routines of their children – pick up a certain age e.g., school going children –
	'Now, I would like to know about what your child does from morning to night. Please start from the morning? What do they do first when they wake up? What do the do after that?'
	Write out each activity on a card and put it down on the floor.
	And so on. Till they go to sleep in the night.
Step 2	And then explore, what will be a good time to wash their faces with soap.
	'When will be a good time for your child to wash his/her face with soap? In the morning? In the evening?'
	Explore what will be the best, easiest time for them to do it. See if it can be clubbed with any other activity they do.
Step 3	Step 1 and 2 can be repeated for younger children. Say toddlers who don't attend schools or infants.

6 Teaching Habits

Step 1	Discuss difficulties with teaching habits to children. 'Is it easy or difficult to teach habits to children? What is easy or difficult? How do you address what is difficult?'
	Prompt and discuss reminder, rewards and role-modelling it doesn't come up spontaneously.
Step 2	Role-modelling
	Check if role-modelling works with children. And how do they do that.
Step 3	Reminders
	Check if reminders work with children. And how do they do that.
Step 4	Rewards/Punishments
	Check if rewards/punishments work with children and how do they do that.

FGD Females - Option 1

No.	Option 1
1	Clean home competition
2	Films: Fear/Knowledge and Nurture
3	Imagined future

4	Standards - Sequence
·	
5	Daily routine - Integration

6	Teaching habits to children

FGD Females - Option 2

No.	Option 2
1	Good habits course
2	Films: Fear/Knowledge and Nurture
3	Dream for children
4	Standards - Spot the difference
5	Importance of soap demo
6	Hand wash facility

1- Good Habits Course for Mothers

Would you like to learn how to teach good habits to your children?

It is not easy to teach good habits to children. Is it? They are more interested in playing, rather than learning good habits. What if you could learn how to do that?

In the good habits course, you will learn how to teach good habits to your children. The course will have six sessions. There will be one session every week for 90 minutes. In each session, you will learn about teaching one good habit to your children. Good habits related to keeping themselves clean and healthy such as bathing, washing faces and hands with soap.

At the end of the course, you will get a formal certificate from the Government for completing the course.

Would you like to join the Good Habits Course for Mothers?

2. Films - Fear/Knowledge and Nurture

Show the films one by one and get spontaneous responses. And then probe further based on what comes up.

Spontaneous	What do you feel after seeing this film?		
	Anything else?		
Specific probin	g based on what comes up. But here are some areas you can explore for each		
film.	film.		
Knowledge	Did you learn something? If yes, what did you learn?		
Fear	How likely is it that you will get Trachoma? Why is that?		
	How likely is it that someone from your family will get Trachoma? Why is		
	that?		
	Have you seen anyone affected by Trachoma in your community?		
Nurture	Do you teach good habits to children? What are they? Why do you teach		
	them? What happens to children who learn good habits? What happens to		
	children who develop bad habits?		

3. Dream for children

Step 1	Ask about their dreams for their children -
	'What is your dream for your children? What would you like your children to
	be when they grow up?'
Step 2	Ask about what it takes to realise dreams -
	'What will they need to do to realise this dream? Education?' If it doesn't come
	up, prompt, 'What about good habits? Are good habits important to realise
	dreams? What are these good habits? Is cleanliness important?'

4 Standards - Spot the difference

Step 1	Introduce 2 cards - 'the most dirty looking' and 'the most clean-looking'.
Step 2	Now, invite the group to spot the difference between the two pictures - 'Can
	you tell the difference between the two pictures? Anything else?'
Step 3	'How would you like your child's face to be? Like which one? Why is that?'

5 Importance of Soap Demo

6 Hand wash Facility

Expose HWF cards and ask what they prefer and what is feasible for them, and reasons for the same.

Step 1	Preference
	Show different hand wash facilities and ask what they would prefer and why.
Step 2	<u>Feasibility</u>
	Ask what is feasible for them and understand their reasons, especially what are
	the barriers to build the facilities they prefer.

FGD Females - Option 2

No.	
1	Good habits course
2	Films: Fear/Knowledge and Nurture

3	Dream for children
4	Standards - Snot the difference
4	Standards - Spot the difference
4	Standards - Spot the difference
4	Standards - Spot the difference
4	Standards - Spot the difference
4	Standards - Spot the difference
4	Standards - Spot the difference
4	Standards - Spot the difference
4	Standards - Spot the difference
4	Standards - Spot the difference
4	Standards - Spot the difference
4	Standards - Spot the difference
4	Standards - Spot the difference
4	Standards - Spot the difference
4	Standards - Spot the difference
4	Standards - Spot the difference
4	Standards - Spot the difference
4	Standards - Spot the difference
4	Standards - Spot the difference
4	Standards – Spot the difference

5	Importance of soap demo
6	Hand wash facility

FGD Males

No.	Sequence
1	Clean home competition
2	Films: Fear/Knowledge and Nurture
3	Imagined future
4	Standards - Sequence
5	Importance of soap demo
6	Hand wash facility

1-Competition

Who can make their home 'a clean and beautiful home' or 'a healthy home'?

In this competition, every home in a village will participate to make their home 'clean and beautiful'. The village leaders will visit homes of participants at the end to check if they are 'clean and beautiful'. They will check for -

- 6- If the environment around the home is clean, without any visible faeces.
- 7- If your latrine has a cover so that flies don't enter.
- 8- If you have a good hand wash facility with water and soap.
- 9- If your children's faces are clean without dirt or snot or flies
- 10- If the hand wash facility and toilet are accessible for elderly, children and persons with disabilities.

Those who perform well on all these points will receive a certificate from the Government at a community meeting. They will also get a flag in their homes.

Would you like to make your home 'clean and beautiful'?

(Alternatively)

Who would like to make a 5-star home?

In this competition, every home in the village will participate to make their home a 5-star home. The village leaders will visit homes of participants at the end to check -

- 6- If the environment around the home is clean, without any visible faeces.
- 7- If your latrine has a cover so that flies don't enter.
- 8- If you have a good hand wash facility with water and soap.
- 9- If your children's faces are clean without dirt or snot or flies
- 10- If the hand wash facility and toilet are accessible for the elderly, children and persons with disabilities.

If you perform well in any one of this, you will get 1 star. If you perform well on all 5 areas, your home will be declared a 5-star home. A flag will be put up at your home. You will also receive a certificate from the Government declaring your home as a 5-star home.

Would you like to make your home a 5-star home?

2. Films: Knowledge-Fear-Nurture

Show the films one by one and get spontaneous responses. And then probe further based on what comes up.

Spontaneous	What do you feel after seeing this film?
	Anything else?
Specific probin	g based on what comes up. But here are some areas you can explore for each
film.	
Knowledge	Did you learn something? If yes, what did you learn?
Fear	How likely is it that you will get Trachoma? Why is that?
	How likely is it that someone from your family will get Trachoma? Why is
	that?
	Have you seen anyone affected by Trachoma in your community?
Nurture	Do you teach good habits to children? What are they? Why do you teach
	them? What happens to children who learn good habits? What happens to
	children who develop bad habits?

3. Imagined futures – A/B

Step 1	Introduce the two boys or girls. You could say,
	'Let's say there is a boy/girl in your village. This boy/girl is very clean. Always wash hands with soap before eating and after using the toilet. Wash face with soap in the morning and evening.
	Now, let's say there is another boy/girl in your village. This boy/girl is very dirty. Doesn't wash hands or face regularly.'
Step 2	Ask them to come up with names:
	Can you give the clean boy/girl a name? Can you give the dirty boy/girl a
	name?
Step 3	Ask them to imagine details about these two boys/girls.
	Let's take the clean boy/girl. What do you think will happen to this boy/girl in the future? Anything else? If needed, prompt the following – What will he/she study in life? What kind of work will he/she do? What kind of home will this person live in? Who will he/she marry?
	Repeat the same for the dirty boy/girl.
Step 4	Ask them reasons why they came up with the name, education, occupation,
	home etc. for one and for the other.

4. Standards - Sequence

Step 1	Introduce the four cards, not in the right sequence. Request them to describe
	what they see in the card. The cards can be held up or put on the floor.
Step 2	Now, invite the group to form a sequence - from the 'clean-looking' to 'dirty-
	looking face'.
Step 3	Now, request the group to explain the sequence - Why did you place this
	first?', 'Why did you place this second?' 'Why did you place this third?'
Step 4	'How would you like your child's face to be? Like which one? Why is that?'

5. Importance of soap Demo

6. Hand Wash Facility

Expose HWF cards and ask what they prefer and what is feasible for them, and reasons for the same.

Step 1	<u>Preference</u>
	Show different hand wash facilities and ask what they would prefer and why.
Step 2	<u>Feasibility</u>
	Ask what is feasible for them and understand their reasons, especially what are
	the barriers to build the facilities they prefer.

FGD Males

No.	Sequence
1	Clean home competition
2	Films: Fear/Knowledge and Nurture
	Timis. Teal/ Itilowieuge and Ivarture

3	Imagined future
4	Standards - Sequence

5	Importance of soap demo
6	Hand wash facility

Persons With Disabilities (PWD) and their caregivers

Key research questions

Key Research Questions	Sub-topics
What solutions can improve face and	Barriers and solutions
hand washing practise for persons	
with disabilities?	
What are the effective and efficient	Current touch points through which they receive
touchpoints to reach persons with	information - Radio, regular group meetings,
disabilities and their caregivers?	Social media, DPO, HEW/WDA, any other?

Barriers and Solutions

Barrier	What difficulty do you have in washing the	Based on what comes up, explore
	child's face and hands? What else?	further e.g., 'Why is it difficult?'
Solutions	Can you imagine a way that could make it	Propose solutions if you have an
	easier to wash your child's face and hands?	idea e.g., What if you had a hand
	So that the child can do it on themselves?	wash facility with a tap?'

Touchpoints

Channel	Questions	
Radio	What channels and programs? How do you listen to it? On Radio? On Mobile phone?	
	When do you listen to it? In a day, how much time do you spend listening to Radio?	
	Have you ever bought or changed anything you do after listening to a message on Radio? If yes, what was that?	
	Have you ever called a Radio channel?	
Basic Mobile	Do you have a phone for yourself, or do you share?	
Phone	If yes - Do you read SMS that you receive from friends?	
	Do you receive SMS from others you do not know? Do you read them?	
	Have you received any voice SMS from others you do not know? Do you listen to them?	
	Do you forward SMS to others? What kind of SMS do you forward?	
	Have you ever bought or changed anything you do after listening to a message on the phone? If yes, what was that?	
Smart Mobile	Do you have a phone for yourself or do you share?	
Phone	If no - do you watchread anything on another persons' phone?	

	If yes -	
	What social media like Facebook, Tik Tok, YouTube, Instagram, Chatgroups like Telegram etc. do you use frequently? (Then take the top 2 or 3 and explore further. A sample below for Facebook)	
	What chatgroups are you a part of?	
	What kind of messages do you get in these chat groups?	
	Are there any chatgroups for disability in your community?	
Group Meetings	Are you part of any group in the community or for disabled people?	
	If yes –	
	When and where does the meeting happen? Who organises/conducts it?	
	How many people are present in these meetings normally?	
	How long is the meeting usually for? What happens in the meeting? Can you describe a typical meeting?	
	How often do you attend this group meeting (always/sometimes)?	
	How easy or difficult for you to attend this meeting?	
	Have you ever bought or changed anything you do after listening to a message in the group? If yes, what was that?	

HEW WDA	Have you ever been visited by the HEW or WDA or	Ī
HF	anyone from Health Facility? How often do they visit?	
	What happens in these visits?	
	Do they provide any support or information	
	related to hygiene or illnesses? What? Which	
	ones?	
	Would you like any support or information	
	from the WDA, HEW or HF? What?	

Household Visit 1 - HHs with children under 9

Key research questions

Topics	Sub-topics	
Occasions	What are the existing and possible occasions for F&HWWS?	
Cues and	What could be the cues and routines for F&HWWS - for caregiver and	
Routines	children? Could routines for F&HWWS be bundled together?	
Rewards	What are the immediate benefits/rewards of F&HWWS?	
Soap	Easily available? Affordable? What options? How is it bought? What is it used	
	for? What is liked and disliked about the features of soap on skin of face and	
	hands, especially smell; F&HWWS? When is soap necessary - only for visible	
	dirt?	
Water	How do seasons affect availability of water? Temperature of water? How much	
	water do people perceive to be necessary for the behaviours of F&HWWS?	
Facilities	Increased convenience; reduced need for water and soap?	
Motives	Nurture, Affiliation, Fear	
PWD	How do disabilities affect performance of F&HWWS by PWD or caregivers?	
	What are the current touch points through which they receive information?	
	Radio, regular group meetings, social media, any other?	

Tools

- 1. Rapid Site Observation
- 2. Soap Inventory
- 3. Face washing demo
- 4. Hand washing demo
- 5. Behaviour Trial set-up

Household Visit 1

Date:	Team:		
Zone: Jimma/Bale	Kebele:		
Respondent name		Age	M/F
Children in HH			
School going CU9			
PWD			

1. Rapid Site Observation

Topic	Observation
Sanitation	
Water Storage	
Water tools	
Soap	
Washing	
Facility 1	
Washing	
Facility 2	
Faeces	
Flies	

2. Soap Inventory

	Soap Type	Used for	Used by	Time/Occasion
1				
2				
3				
4				

3. Face Washing Demo - Caregiver washes child's face

Steps	
1	
2	
3	
4	
5	
6	
7	

Please make note of the following:

Questions	Observation/Interaction
What are the tools used?	
Where are they kept (soap,	
bucket, etc.)?	
Where is the behaviour	
performed?	

Who performs the	
behaviour? Who supports	
it?	
How long does the process	
take?	
What appears easy and	
what is difficult?	
Any other?	

4. Face Washing Demo - Child washes own face

Steps	
1	
2	
3	
4	
5	
6	
7	

Please make note of the following:

Questions	Observation/Interaction
What are the tools used?	
Where are they kept (soap,	
bucket, etc.)?	
Where is the behaviour	
performed?	
Who performs the	
behaviour? Who supports	
it?	
How long does the process	
take?	
What appears easy and	
what is difficult?	
Any other?	

5. Hand Washing Demo - Caregiver washes child's hands

Steps	
1	
2	
3	
4	
5	
6	
7	

Please make note of the following:

Questions	Observation/Interaction
What are the tools	
used? Where are	
they kept (soap,	
bucket, etc.)?	
Where is the	
behaviour	
performed?	
Who performs the	
behaviour? Who	
supports it?	
How long does	
the process take?	
What appears easy	
and what is	
difficult?	
Any other?	

6. Hand Washing Demo - Child washes own hands

Steps	
1	
2	
3	
4	
5	
6	
7	

Please make note of the following:

Questions	Observation/Interaction
What are the tools	
used? Where are	
they kept (soap,	
bucket, etc.)?	
Where is the	
behaviour	
performed?	
Who performs the	
behaviour? Who	
supports it?	
How long does	
the process take?	
What appears easy	
and what is	
difficult?	
Any other?	

Interaction

Why do you do it like this? Where did you learn it? How often and when do you wash your child's face? Why? What happens when you don't wash?

Motive Interaction

Nurture/Fear/Affiliation

Behaviour Trial type

- Facility
- Water
- Soap
- Occasions
- Mirror

Please explain the diary and how to fill it out every time the child's face is washed. Stick it close to the washing area or in any other prominent location.

Farewell

Thank the respondent and inform them that you will return in a few days to hear about their experience of trying to wash the child's face regularly Before you take leave, ask 'Is there anything else you want to share with us or ask us? Thank you.'

Any other notes

Visit 2

1.	Spontaneous reaction to trial - how was it for you?					
2.	Can we see the diary? How many times did you wash the child's face? What was easy? What was difficult?					
3.	How did it feel to see the child's face regularly? Do you see any difference? What?					

4.	How did the child respond?
5.	How was it to use this diary?
6.	How was it to use this new tool - what did you like? Dislike?
7.	On what occasions or at what times in the day did you find it easy to wash the child's face? What occasions or times were difficult? Why?

8.	How was it to have the mirror? What did you like? Dislike? The child?
9.	What did others in the family do or say when they saw you washing the child's face?
10.	What did the neighbours or other relatives say?
11.	Do you think you will continue washing the child's face regularly from now on? Why?

Daily Routine and Washing Occasions

Infant	Toddlers at home	Children in school	
(0-2 years)	(2-5 years)	(6-9 years)	

Time	Activities	Washing face	Washing hands	Washing body/feet	Why?
Wake up/Early morning					
Late morning					
Early afternoon					
Late afternoon					
Evening/Before Sleeping					



KII - School Leader

Key Research Questions

No.	Key Research Question	
1	How could school leader and WASH focal teachers engage with Trachoma prevention	
	activities?	
2	Is it possible to include F&HWWS as a routine before school feeding?	

Basic details about the school.

How many classes in	
this school?	
How many students?	
How many U9?	
How many teachers?	
For CU9?	
Do you have WASH	
focal teachers? How	
many?	
Do you have WASH	
clubs? How many?	
Are they functional?	
What do they do?	
Does the school have	
toilets? How many?	
Are they functional?	
Does the school have	
hand wash facilities?	
How many? Are they	
functional?	
Is soap available at	
the facility?	
Does do school have	
sufficient water	
supply? For	
F&HWWS?	

Campaigns in school

II 41 1	
Have there been any social or health related	
campaigns in school?	
If yes, what	
campaigns?	
What are the activities	
in these campaigns?	
What has been the	
effect of these	
campaigns?	
What has worked well	
so far? Why?	
30 Iui. Wily.	
What are the	
challenges to running	
these campaigns in	
schools?	
Have you conducted	
or are you conducting	
any activities for	
Trachoma prevention?	
What?	
Do you monitor the	
progress in children's	
behaviour? How?	
What do you use the	
mini-media kit for?	
Do the children have a	
handbook? Does it	
include any	
components of	
hygiene - F&HWWS?	

Possible participation in the campaign.

We are planning a	
behaviour change	
campaign in these	
communities to	
encourage them to wash	
the face and hands with	
soap. In this campaign,	
can the school play any	
role? If yes, what role? If	
no, why not?	

What kind of support do you require to run such campaign in school? Prompt if required - Tools? Training for teachers? Any other?	
Would it be possible to ensure that children wash their faces and hands with soap before school feeding? Why?	
What planning would need to be done for HWF, Soap, Water, Supervision of activity?	
What support would be required to do F&HWWS before feeding?	
How could children influence F&HWWS at home?	
Concept: School Leaders Network - Response	
Concept: Competition Response	

With their consent, take photographs of:

- School premises (classrooms, playgrounds...)
- Toilets

- Hand wash facilities
Thank them for their participation and take leave.

KII - WASH Focal Teacher

Key Research Questions

No.	Key Research Question
1	How could school leader and WASH focal teachers engage with Trachoma prevention
	activities?
2	Is it possible to include F&HWWS as a routine before school feeding?

Role of Wash Focal Teacher

How long have you been a WASH Focal	
teacher?	
What role does the WASH Focal Teacher	
play?	
What training/ materials did you	
receive for this?	
What do you like about being a WASH	
Focal teacher? Why?	
What don't you like about being a WASH	
Focal teacher? Why?	
What activities do you do for hygiene	
promotion?	
Would you like to receive any training	
on any topic? What? Why?	
wily:	

What support could	
make your activities	
more effective?	
Basic details about the	Wash Club activities
Do you have WASH	
clubs? How many?	
Are they functional?	
What are the	
activities of the	
WASH club?	
Does the school have	
hand wash facilities?	
How many? Are they	
functional? Why?	
Is soap available at	
the facility? Why?	
Does the school have	
sufficient water	
supply? For	
F&HWWS? Why?	
Campaigns in school	
1 6	
Have there been any	
social or health related	
campaigns in school?	
If yes, what	
campaigns?	
What are the activities	
in these campaigns?	
L	.1

What has been the	
effect of these	
campaigns?	
What has worked well	
so far? Why?	
What are the	
challenges to running	
these campaigns in	
schools?	
Have you conducted	
or are you conducting	
any activities for	
Trachoma prevention?	
What?	
Do you monitor the	
progress in children's	
behaviour? How?	
What do you use the	
mini-media kit for?	
Do the children have a	
handbook? Does it	
include any	
components of	
hygiene - F&HWWS?	

Possible participation in the campaign.

We are planning a	
behaviour change	
campaign to encourage	
F&HWWS. Could the	
school play any role? If	
yes, what role? If no, why	
not?	
What kind of support do	
you require to run such	
campaign in school?	
Prompt if required -	
Tools? Training for	
teachers? Any other?	
Would it be possible to	
ensure that children wash	
their faces and hands	
with soap before school	
feeding?	
Why?	

What planning would	
need to be done for	
HWF, Soap, Water,	
Supervision of activity?	
What support would be	
required to do F&HWWS	
before feeding?	
Ü	
Could the faces and	
hands of children be	
checked regularly? Why?	
Could marks be allocated	
for clean faces and hands?	
Why?	
How could children	
influence F&HWWS at	
home?	

With their consent, take photographs of:

- School premises (classrooms, playgrounds...)
- Toilets
- Hand wash facilities

Thank them for their participation and take leave.

×

FGD: School children under 9 years

Importance of soap demo
Skit

1. Importance of Soap Demo

2. Skit - The Cookery Show

The Cookery Show

Host (Announcement): Hello children! Now, we are going to have a cookery competition between SuperMama and (Laddu lingam).

You know, who is SuperMama? No? I will tell you... I will tell you.

SuperMama is not like any mom. She is a Superclean. She has a bath every day, wears clean clothes and even washes her face and hands with soap frequently. She will be competing with (Laddu lingam).

You know, who is (Laddu lingam)? No? I will tell you... I will tell you.

You know (Laddu lingam) is the total opposite of Supermama. He has a bath only once in a year, on his birthday. If you ask him why, he would say what is the point when you can clean all the dirt in one go. He always wears dirty clothes. He never, never washes his face or hands with soap.

He has thrown a challenge to Supermama. He challenged her that she thinks she is clean and all that, but children like his (laddus) better than hers. Supermama said that would never happen. So, he called her for a competition. So, children today is the day of the competition. Keep your eyes and ears open, the competition is about to start...May the best (laddu) win!

*

On the stage, we see a table. On the table are vessels and mock ingredients to make (laddus). Supermama enters the scene wearing clean clothes.

Supermama: Hello, children, how are you? I am now going to make you some nice (laddus). Would you like to have them? Ok, I wonder where my competitor (Laddu lingam) is, I will start anyway. But, before I start, I must do something very important. Do you know what it is? No? I must wash my hands with soap and water so that my hand is really clean to make Laddus. Do you know why? You see, it is important to wash your hands with soap before touching food. If you wash with just water, then dirt and germs will remain in your food, which will go into your mouth. And then you will fall sick. Anyway, who wants to eat dirty laddus...do you want to?

She washes her hands with soap and starts rolling laddus, as (Laddu lingam) comes rushing in.

(Laddu lingam): 'I am late...I am late. But, you know my stomach is not all that good and I had to go to the toilet....I didn't even have time to wash my hands properly...(Sniffs his hand, rubs it on his cloth and then tries to shake hands of children and then he notices Supermama). 'So, you have already started making laddus,...let us see whose laddus are better. I maybe a late comer, but I have come fully prepared.'

He keeps his vessels on the table. His vessels are dirty and sniffs them and makes a face.

(Laddu lingam): I am going to make a very different (Laddu), you all wait and see. But, before starting to make (Laddus), I have to do something...I am forgetting, does anyone know? Hmmm..not that. Not that. I have to collect some sand and some dirty water (He rushes out and comes back with a bowl of sand).

And Laddu Lingam makes laddus with mud.

Supermama (concerned): Why do you put sand in your laddu? It will cause stomach upset for children...

(Laddu lingam) (in a secretive tone): What do you know? What do you know? Don't children play in the mud and then eat their food without washing their hands with soap. They won't even notice. With sand, all you need to add is some sewage water.

Supermama (concerned): Why do you use sewage water in your (Laddus)? It will have germs that will make children fall sick.

(Laddu lingam): When children play football, the ball falls into sewage. Don't children take the balls out of sewage drains with their hands and then proceed to eat without washing their hands with soap. They won't even notice, I tell you, they won't even notice....oh, no! My stomach is grumbling

again, I have got this diarrheoa....I will be back....(He runs out...)

Supermama: See, I keep telling this fellow to wash hands with soap and he never listens. See, now he has stomach upsets...But, I am making some sweet laddus...I am sure you would like them....

(Laddu lingam) comes rushing in...)

(Laddu lingam): There is no soap here....but, how does it matter, I can always wash it proeprly after making laddus....It is all the same thing.

(Supermama finishes making Laddus)

Supermama: Ha! My laddus are ready!

(Laddu lingam): Good Laddus take time to make! I am forgetting something. I am forgetting something. Oh, yes! My secret ingredient! How can I forget?

Supermama (worried a bit): Oh, you have a secret ingredient...what is it?

(Laddu lingam) looks triumphantly. And then he takes some snot from the nose and puts it into the laddus. And then takes out some discharge from the eyes also and throws in.

Supermama is shocked.

Supermama: Stop, stop. What are you doing? Putting snot and eye discharge into your laddus. You know they can get trachoma, from these things. It can affect their eyes. Go and wash your face with soap.

(Laddu Lingam): Who cares about Trachoma? I am interested in (Laddus). Children are also. They won't notice - Haven't you seen how they put their tongue out to lick the snot?

(Laddu Lingam) demonstrates. Supermama is repulsed.

(Laddu Lingam): When flies sits on their eye discharge and goes and sits on some food, don't they eat it?

(Laddu Lingam) demonstrates how flies sit and go and sit on something else.

(Laddu Lingam): What matters is the taste. Do you have no secret ingredient?

Supermama: I have, but not like yours.

(Laddu Lingam): Okay...Let's see who wins!

(And (Laddu lingam) starts taking around his laddus to children.... children shrink away. He tries to force feed them...Supermama comes in the way...)

Supermama: Nobody wants to eat your Laddus; Didn't I tell you to wash your hands with soap after going to Toilet? Didn't I tell you to wash your face also with soap?

(And she chases him out of the classroom)

Supermama: Now, who wants my Laddus? There is one thing you have to do before eating...Do you know what it is? Yes, clean hands and clean face.

Concepts - School

1-School Leaders Network

The school leaders' network will have 6-8 schools from Kebeles from within a region. Once a month, the school leaders will meet with other school leaders in the network for 2 hours. The meeting will be facilitated by staff from the education/health department of the Government and community mobilisers.

The meeting will take place in one of the schools. A different school will host the meeting each month.

In the meeting, school leaders will share their experiences of:

- 1- Making their school environment cleaner
- 2- Teaching clean habits to children such as hand washing and face washing with soap.

The facilitator from the Government will also share ideas from other schools in Ethiopia and schools from around the world on how they tackle issues related to clean environment and habits.

Would you like to be part of the school leaders' network?

2-Competition

Who would like to make a 5-star school?

In this competition, every school in the woreda will participate to make their school a 5-star school. The Government officials will visit participating schools at the end to check -

- 11- If the school environment is clean, without any visible faeces or garbage.
- 12- If it has latrines with cover so that flies don't enter.
- 13- If the school has a good hand wash facility with water and soap.
- 14- If the faces of school children are clean without dirt or snot or flies
- 15- If the hand wash facility and toilet are accessible for the elderly, children, and persons with disabilities.

If you perform well in any one of this, you will get 1 star. If you perform well on all 5 areas, your school will be declared a 5-star school. A flag will be put up at your school. You will also receive a certificate from the Government declaring your school as a 5-star school.

Would you like to make your home a 5-star school?

3-Event with parents

An event at your school about Trachoma attended by students, parents, leaders from the village and health extension workers. The event will be for 2 hours.

It will include skit/drama from children, quizzes, interactive games and a pledging ceremony to develop habits that prevent trachoma.

Would you like to host such an event at your school?

Touchpoints

Health Extension Worker

Key research questions

Key Research	Sub-topics
Questions	
Motivation	Is Trachoma a priority? How can we influence it? What are the levels of
Knowledge	motivation, skill, and knowledge of HEW? What activities do they enjoy
M&E	and not? Can they conduct group meetings for community? Training for
	WDA?
	How do they plan and monitor WDA activities? Who pays for data?
Touchpoints	Current touch points through which they receive information - Radio,
for PWD	regular group meetings, social media, any other?

Roles, Motives and Routines

Topic	Questions
Motives	When did you become a HEW? Why did you become an HEW?
	How has your life changed after becoming an HEW?
	What do you like about being an HEW? Anything else?
	What do you not like about being an HEW? Anything else?
	What are the challenges in this work? What is rewarding? What keeps you
	going in this work?
Role	What is the role of an HEW? What is an HEW supposed to do? Do you
	conduct any group meetings?
	What kind of messages an HEW is supposed to promote?
	What messages are you focussing on right now?
	Are you doing anything for Trachoma? What?
	Are you supposed to do anything for PWD? What? How do you usually
	communicate with PWD?
	How do you work with WDA? How do you communicate with WDA? How
	do you monitor WDA activities? Do you conduct trainings for WDA? How
	often? On what topics?
Routines	As a HEW, I would like to know what activities you do. Could you tell me
	your activities as an HEW in the last 1-2 months? Prompt if any other.
	How is your workload? What times you have too little work? What times are
	really busy for you? What activities do you really enjoy? Why?
	What activities don't you enjoy doing? Why?
	How often you go for household meetings? For meetings with your
	supervisor? For WDA meetings or trainings? How often do you go to
	receive training? Do you like attending training programmes? What kind of
	training would you like to receive?

Reach, Frequency and Engagement

Topic	Questions
Reach	How many households/groups are you responsible for?
	Do you conduct any mass gatherings or group meetings? How many attend
	the meeting usually?
	Do you visit households? How many do you visit in a month?
	How many PWD in your area? How do you communicate with them?
Frequency	How often do you conduct meetings? How often would you visit a
	household? Do you increase or decrease your visits for any reasons e.g.
	pregnancy, illness etc.?
	Do the meetings happen at the same time and day?
Engagement	How long do your visits/meetings last usually? What do you do normally in
	the visit/meeting? How do households receive you and your messages? What
	topics are mothers most interested in hearing about from you?

Trachoma BCC

Topic	Questions
Existing	Have you been part of any campaigns related to Trachoma?
	If yes, can you explain to me, what the campaign was about?
Intention	We are planning a campaign in your area, to promote face washing and
	hand washing for Trachoma prevention in rural communities. Would you
	like to be a part of that?
	If yes or no, why?
	We would like for you to do the following things as part of the campaign:
	- Create groups of caregivers of children under 9 and conduct group meetings to share messages on Trachoma
	- Conduct household visits to promote face and hand washing
	Would you be willing to do that? If yes or no, why?
Time	How much time can you give for this campaign for Trachoma in a month?
Support	What support would you require to perform the activities effectively?
Concepts	Here are a couple of ideas on Trachoma prevention - what is your reaction?
	Is it likely to work in your community? Why?

Farewell

Thank the respondent and take leave. 'Is there anything else you want to share with us or ask us? Thank you.'

Women Development Army

Key research questions

Key Research	Sub-topics
Questions	
Motivation	Is Trachoma a priority? How can we influence it? What are the levels of
Knowledge	motivation, skill and knowledge of WDA? Can they conduct group
M&E	meetings for community? Household visits? How reliable are they for
	delivery and follow up? Who pays for data?
Touchpoints	Current touch points through which they receive information - Radio,
for PWD	regular group meetings, social media, any other?

Roles, Motives and Routines

Topic	Questions
Motives	When did you become part of WDA? Why?
	How has your life changed after becoming a WDA?
	What do you like about being an WDA? Anything else?
	What do you not like about being an WDA? Anything else?
	What are the challenges in this work? What is rewarding? What keeps you
	going in this work?
Role	What is the role of WDA? What is an WDA supposed to do? Do you
	conduct any group meetings? Household visits?
	What kind of messages are WDA supposed to promote?
	What messages are you focussing on right now?
	Are you doing anything for Trachoma? What?
	Are you supposed to do anything for PWD? What? How do you usually
	communicate with PWD?
	How do you work with HEW? How do you communicate with HEW? How
	do you support HEW activities?
Routines	As WDA, I would like to know what activities you do. Could you tell me
	your activities as WDA in the last 1-2 months? Prompt if any other.
	How is your workload? What times you have too little work? What times are
	really busy for you? What activities do you really enjoy? Why?
	What activities don't you enjoy doing? Why?
	How often you go for group meetings? Household visits? For meetings with
	your supervisor/HEW? How often do you go to receive training? Do you
	like attending training programmes? What kind of training would you like
	to receive?

Reach, Frequency and Engagement

Topic	Questions	
Reach	How many households/groups are you responsible for?	
	Do you conduct any mass gatherings or group meetings? How many attend	
	the meeting usually?	
	Do you visit households? How many do you visit in a month?	
	How many PWD in your area? How do you communicate with them?	
Frequency	How often do you conduct meetings? How often would you visit a	
	household? Do you increase or decrease your visits for any reasons e.g.	
	pregnancy, illness etc.?	
	Do the meetings happen at the same time and day?	
Engagement	How long do your visits/meetings last usually? What do you do normally in	
	the visit/meeting? How do households receive you and your messages? What	
	topics are mothers most interested in hearing about from you?	

Trachoma BCC

Topic	Questions	
Existing	Have you been part of any campaigns related to Trachoma?	
	If yes, can you explain to me, what the campaign was about?	
Intention	We are planning a campaign in your area, to promote face washing and	
	hand washing for Trachoma prevention in rural communities. Would you	
	like to be a part of that?	
	If yes or no, why?	
	We would like for you to do the following things as part of the campaign:	
	- Create groups of caregivers of children under 9 and conduct group meetings to share messages on Trachoma	
	- Conduct household visits to promote face and hand washing	
	Would you be willing to do that? If yes or no, why?	
Time	How much time can you give for this campaign for Trachoma in a month?	
Support	What support would you require to perform the activities effectively?	
Concepts	Here are a couple of ideas on Trachoma prevention - what is your reaction?	
	Is it likely to work in your community? Why?	

Farewell

Thank the respondent and take leave. 'Is there anything else you want to share with us or ask us? Thank you.'

Religious Leaders

Key research questions

Topics	Sub-topics
Role	What role can religious leaders play - messaging, providing soap/water at place of worship?
Occasions	Can soap be included in the religion-based face washing routine at place of worship or
	home?
Facilities	Could F&HWWS be practiced at place of worship?

Visit 1

Date:	Researcher:	
Zone:	Kebele:	
Respondent name		
	Age:	M/F
Religious Institution		

1. Rapid Site Observation - please take pictures

Topic	Observation
Water Storage	
Water tools	
Soap	
Washing	
Facility	

2. Interview

Questions	Responses
How many people visit	
here daily/weekly?	
What activities are done	
regularly?	
Do you ever give any	
messages about health,	
hygiene? What?	
De serve en els els est es el	
Do you speak about good habits and cleanliness?	
What do you say?	
what do you say:	

TT 1 1 C	
Have you heard of	
Trachoma? What have you	
heard?	
Have any of your	
•	
community members ever	
had it?	
Has anyone gone blind	
from Trachoma? Who?	
We are planning to conduct	a campaign to encourage people to wash faces and hands with
	Yould you like to support this?
	ould you like to support this:
How could you support?	
Could you provide water	
and soap to help practise	
face and hand washing?	
8	
Would you like to receive	
training or more	
information about	
Trachoma and how to	
prevent it?	

Farewell
Thank the respondent and take leave. 'Is there anything else you want to share with us or ask us? Thank you.'

Any Other Observations:

KIIs – Government

OPD

Topics	Questions
Current	Are there any support groups for persons with disabilities? Online? In-person?
initiatives	Are there any campaigns targeted at persons with disabilities?
	Are there any Government policies to support persons with disabilities? Is there anything specific to Trachoma?
	Do you hold regular meetings with persons with disabilities? If yes, how often? Where are these meetings held? Are persons with disabilities able to attend these meetings?
	Is there any other initiative from the Government?
Resources	Are there specific budgets allotted for campaigns targeted at persons with disabilities?
	Are there any persons within the Government who is responsible for reaching out to persons with disabilities?
Priority	How important is disability in the agenda of the rural municipality?
	How important is safe drinking water?
Support	Share research plan and tools. Discuss how they can support the research
	process: Recruitment? Participation?

Health facility in-charge

Topics	Questions
Priority	Is Trachoma a priority for the Government?
-	Can HEWS and WDA deliver an intervention in the ground?
	How much of their time can they give to a campaign for Trachoma?
Activities	Can they conduct group meetings and household visits in their community, if
	they are given training?
	Can they conduct meetings with mothers focused on face and handwashing for
	Trachoma prevention?
	Can they visit the households of persons with disabilities?
Support	What kind of support would they require to deliver these activities?
	Training? Do they need to be covered for any expenses?

Chief Administrative Officer

Topics	Questions
Share	Research plan
	Possible pilot from May-June
Resources	What resources are available with the Government to deliver the campaign? Financial resources? Human resources?



Boy Disgust











Face and Hand Washing Facility




Source: The Sanitation Learning Hub



Source: The Sanitation Learning Hub



Source: The Sanitation Learning Hub



Source: The Sanitation Learning Hub



Source: The Sanitation Learning Hub





Source: The Sanitation Learning Hub



Source: The Sanitation Learning Hub



Source: The Sanitation Learning Hub







This is a dummy text. This is a dummy text1	Γhis
is a dummy text. This is a dummy text. This is a dummy text. This is a dumr	my
text. This is a dummy text. This is a dummy text.	
This is a dummy text. This is a dumr	ny
text. This is a dummy text.This is a dummy text. This is a dummy text.	
Data	











Reminder Diary

1		
2		
3		
4		
5		
6		
7		
8		
9		
10		
11		
12		
13		
14		
15		
16		
17		
18		
19		
20		
21		